Fundsmith


Investment Statement

For the six months ended 5th April 2021

Mr Paul Andreucci



Do nothing



Dear Sir or Madam

This report is your Semi Annual Investment Statement in the Fundsmith Equity Fund to the 5th April 2021.

We published our annual letter to shareholders in January and our Short Form Report to 31st December 2020 in February and you can find an electronic copy of these on our website under Analysis and Documents respectively. If you wish to receive the full accounts these are available on request. We also published a recording of the Annual Shareholder Meeting in February on our website in Fundsmith TV, in which it answer shareholder questions about our fund's investments. This statement includes a Record of Income which provides you with all the important information to fill in your tax return. This information is also uploaded to the My Account section of our website, under My Documents, and sent in the mail if you haven't opted to go paperless.

The next communication you will have from Fundsmith will be the interim Short Form Reports to 30th June 2021, which will be posted on our website at the end of August, in which I will give a brief overview of the fund activity in the first six months of 2020.

A couple of reminders

- If you have an Apple or Android phone then please download the Fundsmith App on the Apple App Store or Play Store to help you manage your investment on the move.
- Remember if you need a regular income from your investments we offer a very efficient Regular Withdrawal Facility. The form can be found on our website under Documentation.

Should you have any questions on your statement or feedback for Fundsmith in general please do not hesitate to get in touch with us, either by phone on 0330 123 1815, email at enquires@fundsmith.co.uk or via our WebChat service on the website during working hours.

I realise that you have a wide choice of funds to invest in and thank you for choosing Fundsmith.




Yours sincerely, _ Suth

Terry Smith Chief Executive, Fundsmith

Contents 3. Valuation Summary 4. Value of Your Investments 5. Record of Your Transactions 6. Record of Income 7. About Fundsmith 8. Our Approach to Investment 9. General Information 10. Guide to Your Statement 11. Contacts

Disclaimer

Past performance is not necessarily a guide to future performance. The value of investments and the income from them may fall as well as rise and be affected by changes in exchange rates and you may not get back the amount of your original investment. An English language prospectus for the Fundsmith Equity Fund is available on request and via the Fundsmith website and investors should consult this document before purchasing shares in the fund. Past performance is not necessarily a guide to future performance. The value of investments and the income from them may fall as well as rise and be affected by changes in exchange rates, and you may not get back the amount of your original investment. Fundsmith LLP does not offer investment advice or make any recommendations regarding the suitability of its product. This financial promotion is intended for UK residents only and is communicated by Fundsmith LLP which is authorised and regulated by the Financial Conduct Authority.



Valuation Summary

Your Account Number	41556
Main Investor	Mr Paul Andreucci
Date First Invested	13/03/2020
Account Designation	SWALL SELF ADMINISTERED SCHEME
Additional Investor	Mrs Fiona Andreucci

1511 October 2020 (lost statement date)	£255,616.58
Total value as at 5th October 2020 (last statement date) Net value of transactions (buys less sells) in the period 6th October 2020 to 5th April 2021	£0.00
Increase/(Decrease) in the period 6th October 2020 to 5th April 2021	£15,364.29

Total value as at 5th April 2021	£270,980.87
Total value as at 5th April 2021	

Total income generated 6th October 2020 to 5th April 2021 £234.80

% Total Return, Fundsmith Equity Fund T Class, Accumulation - 6th October 2020 to 5th April 2021

+6.01%

Performance, % Total Return

	Mar 2021	2021 to 31.03.21	2020	2019	2018	2017	2016	Inception to 31.03.21	Annualised to 31.03.21
Fundsmith Equity Fund	+2.1	+0.9	+18.3	+25.6	+2.2	+22.0	+28.2	+454.2	+17.9
Equities ²	+4.7	+4.0	+12.3	+22.7	-3.0	+11.8	+28.2	+227.3	+12.1
UK Bonds ³	-0.0	-4.0	+4.6	+3.8	+1.2	+1.4	+6.5	+41.5	+3.4
Cash⁴	+0.0	+0.0	+0.3	+0.8	+0.7	+0.4	+0.5	+6.3	+0.6

¹Net of Fees priced at midday UK time ⁴3 Month £ LIBOR Interest Rate ²MSCI World Index (£ Net) priced at close of business US time

³Bloomberg/EFFAS Bond Indices UK Govt 5-10yr

Fundsmith Equity Fund Ratings











^{*}If you hold income shares (Inc) this excludes the value of dividends paid out. If you hold accumulation shares (Acc) this includes the value of dividends retained.



Value of Your Investments at 5th April 2021


Non ISA Total				£270,980.87	
Fundsmith Equity Fund T Class Acc	48,744.58	1200,220.22		2070 000 07	
Non ISA	40.744.59	£200,223.21	555.92p	£270,980.87	£70,757.66
Name of Investment	Number of Shares	Net Value of Transactions*	Current Price	Current Value	Increase/ (Decrease)

^{*}This figure represents the sum of your investments in the fund less any redemptions. This value could be negative if you have redeemed an amount greater than you invested.



Record of Your Transactions 6th October 2020 to 5th April 2021

2021		the model of the large of the		
	Date	Shares Transacted	Price Per Share	Value
Name of Investment				
Non ISA				
No transactions in this period				



Record of income 6th April 2020 to 5th April 2021

Name of Investment Payment Date	Distribution Rate Pence per Share	Income Distribution/Income Accumulation	Add Equalisation*	Total Income Distribution
Non ISA				
Fundsmith Equity Fund T Class Acc		£310.16	£323.62	£633.78
28 Aug 2020	1.3002	2020	£Nil	£234.80
26 Feb 2021	0.4817	£234.80		