
Only 4 U Ltd Retirement Benefit Scheme For the period from 05 April 2019 to 05 April 2019 Account Number: 0593699

Generated on 23 January 2020 15:48:28

PORTFOLIO VALUATION



Only 4 U Ltd Retirement Benefit Sch 26 Pembroke Road Moor Park Northwood Middlesex HA6 2HR, United Kingdom



SOCIETE GENERALE GROUP

05 April 2019 to 05 April 2019

Account Number 0593699 Account Name Only 4 U Ltd Retirement Benefit Scheme

TABLE OF CONTENTS

SUMMARY	1
EVOLUTION OF YOUR ASSETS	2
HOLDINGS	3
CASH STATEMENT	9
IMPORTANT INFORMATION	10

05 April 2019 to 05 April 2019

SUMMARY

Portfolio characteristics							
Management	EXO PREMIUM						
Strategy	NO STRATEGY AGREED						
Risk Profile	1	2	3	4	5		
Currency	GBP						

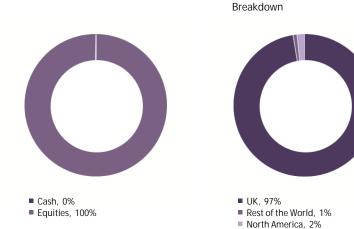
Account Number 0593699 Account Name Only 4 U Ltd Retirement Benefit Scheme

Restrictions			

Equities Regional

Asset class breakdown

				oss estimated Innual income
Cash		1,348	0.2%	0
Bonds		0	0.0%	0
Equities		653,046	99.8%	29,593
Alternatives		0	0.0%	0
Other		0	0.0%	0
	Total	654,393	100.0%	29,593



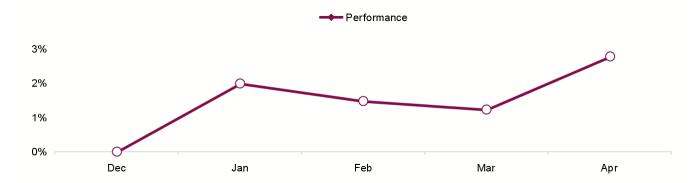
Asset Class Breakdown

A loan against a portfolio may be suitable for clients with an existing investment portfolio who wish to leverage their portfolio in pursuit of higher investment returns, for diversification reasons, or who have shortterm liquidity needs. Lending against a portfolio also enables engaging in derivative financial instruments by providing the required security margin. We offer a wide range of customised Lending solutions to help meet your individual financing requirements and achieve your personal investment goals. Please speak to your Private Banker should you require further information. Your investments can fall as well as rise. You may not get back what you originally invested.

05 April 2019 to 05 April 2019

Year to Date (YTD)	Deposits	Withdrawals	Profit / losses	Value end of month	Monthly change	Cumulative portfolio change
31/12/2018				710,702		0.00%
31/01/2019	15		14,161	724,877	1.99%	1.99%
28/02/2019			-3,689	721,188	-0.51%	1.47%
31/03/2019		-75,000	-1,709	644,480	-0.24%	1.23%
05/04/2019			9,914	654,393	1.54%	2.79%
Total period	15	-75,000	18,676	654,393		2.79%
				Cumulative Be	enchmark change	0.00%





05 April 2019 to 05 April 2019

CASH HOLDINGS				1,348	0.2%
Cash Accounts				1,348	0.2%
Currency	Description	Account number	Market value in original currency	Market value in GBP	% of Portfolio Value
GBP			1,348	1,348	0.2%
GBP	INVESTMENT CALL ACCOUNT	0593699-021000-001	1,348	1,348	0.2%

05 April 2019 to 05 April 2019

EQUITY Ordinary Sh		IGS					653,046 _{637,513}	99.8% 97.4%
Currency		Description Value Code Externa Custodia		Market Price Price Type	Annual Income Yield	Book Cost in GBP	Market value in GBP	% of Portfolio Value
UK					29,593	678,928	620,670	94.8%
GBP	20,000	PREMIER OIL ORD GBP0.125 (XLON) GB00B43G0577	UK Energy	1.0025 Market Price	0 0.0%	30,941	20,050	3.1%
GBP	1,500	ROYAL DUTCH SHELL B EUR0.07(XLON GB00B03MM408) UK Energy	24.97 Market Price	4,332 11.6%	33,121	37,455	5.7%
GBP	10,000	CENTAMIN PLC ORD NPV (XLON) <i>JE00B5TT1872</i>	UK Materials	0.898 Market Price	421 4.7%	10,634	8,980	1.4%
GBP	5,000	LONMIN PLC COM USD0.0001 *EXTINC GB00BYSRJ698	T* UK Materials	0.795 Market Price	0 <i>0.0%</i>	7,722	3,975	0.6%
GBP	500,000	RED LEOPARD ORD GBP0.001**DELIST GB00B4JXWP66	ED* UK Materials	0.00	0 <i>0.0%</i>	1,871		0.0%
GBP	7,000	VOLEX GROUP GBP0.25 (XLON) GB0009390070	UK Capital Goods	0.854 Market Price	0 <i>0.0%</i>	3,138	5,978	0.9%
GBP	55,000	CHECKIT PLC GBP0.05 (XLON) GB00B0C5RG72	UK Capital Goods	0.39 Market Price	0 <i>0.0%</i>	14,311	21,450	3.3%
GBP	5,000	EPWIN GROUP GBP0.0005 (XLON) GB00BNGY4Y86	UK Capital Goods	0.72 Market Price	0 <i>0.0%</i>	4,318	3,600	0.6%
GBP	10,000	SPEEDY HIRE ORD GBP0.05 (XLON) GB0000163088	UK Capital Goods	0.544 Market Price	50 <i>0.9%</i>	6,605	5,440	0.8%

05 April 2019 to 05 April 2019

EQUITY I		IGS						653,046	99.8%
Ordinary Sha	ares							637,513	97.4%
Currency	Holding	Description		Country (Risk)	Market Price	Annual Income	Book Cost in GBP	Market value in GBP	% of Portfolio Value
		Value Code	External Custodian	Sector	Price Type	Yield			
GBP	10,000	NEXUS INFRASTRUCTURE G GB00BZ77SW60	BP0.02 (XLON)	UK Capital Goods	2.07 Market Price	0 0.0%	20,401	20,700	3.2%
GBP	15,000	GATELEY HOLDINGS COM G GB00BXB07J71	BP0.1 (XLON)	UK Commercial Services & Supplies	1.48 <i>Market Price</i>	1,110 <i>5.0%</i>	14,267	22,200	3.4%
GBP	27,500	CARD FACTORY ORD NPV(XL GB00BLY2F708	_ON)	UK Retailing	1.779 Market Price	3,932 <i>8.0%</i>	78,128	48,923	7.5%
GBP	15,000	DIXONS CARPHONE ORD GE GB00B4Y7R145	3P0.001(XLON)	UK Retailing	1.438 Market Price	1,500 <i>7.0%</i>	26,279	21,570	3.3%
GBP	5,000	GAME DIGITAL GBP0.01 (XLC GB00BMP36W19	ON)*DELIST*	UK Retailing	0.2645 Market Price	0 <i>0.0%</i>	17,616	1,323	0.2%
GBP	5,000	AA PLC GBP0.01 (XLON) GB00BMSKPJ95		UK Hotels Restaurants & Leisure	0.828 Market Price	100 <i>2.4%</i>	8,665	4,140	0.6%
GBP	26,199	CHARACTER GROUP GBP0.C GB0008976119	95 (XLON)	UK Consumer Durables & Apparel	5.30 Market Price	2,620 1.9%	118,055	138,855	21.2%
GBP	10,000	DOMINO'S PIZZA GRP GBP0 GB00BYN59130	.5208 (XLON)	UK Hotels Restaurants & Leisure	2.475 Market Price	950 <i>3.8%</i>	28,390	24,750	3.8%
GBP	5,000	TATE & LYLE ORD GBP0.25 (GB0008754136	XLON)	UK Food Beverage & Tobacco	7.318 Market Price	1,445 <i>3.9%</i>	34,161	36,590	5.6%

05 April 2019 to 05 April 2019

EQUITY	HOLDIN	IGS						653,046	99.8%
Ordinary Sh	nares							637,513	97.4%
Currency	Holding	Description		Country (Risk)	Market Price	Annual Income	Book Cost in GBP	Market value in GBP	% of Portfolio Value
		Value Code	External Custodian	Sector	Price Type	Yield			
GBP	5,000	FINSBURY FOOD GROUP GI GB0009186429	3P0.01 (XLON)	UK Food Beverage & Tobacco	0.642 Market Price	0 0.0%	4,372	3,210	0.5%
GBP	315	IMPERIAL BRANDS ORD GB GB0004544929	P0.10 (XLON)	UK Food Beverage & Tobacco	25.66 Market Price	592 7.3%	10,170	8,083	1.2%
GBP	1,250	GLAXOSMITHKLINE GBP0.2 GB0009252882	25 (XLON)	UK Pharmaceuticals & Biotechnolog	15.94 Market Price	1,525 <i>7.7%</i>	18,010	19,925	3.0%
GBP	500	SHIRE PLC ORD GBP0.05**1 JE00B2QKY057	DELISTED**	UK Pharmaceuticals & Biotechnolog	0.00	0 <i>0.6%</i>	9,209		0.0%
GBP	3,000	AVIVA ORD GBP0.25 (XLON) GB0002162385)	UK Insurance	4.305 Market Price	900 7. <i>0%</i>	12,776	12,915	2.0%
GBP	3,000	STANDARD CHARTERED US GB0004082847	5D0.50 (XLON)	UK Banks	6.456 Market Price	374 1.9%	19,064	19,368	3.0%
GBP	40,000	LLOYDS BANKING GRP GBF GB0008706128	20.10 (XLON)	UK Banks	0.6221 Market Price	1,284 <i>5.2%</i>	26,028	24,884	3.8%
GBP	8,750	STD LIFE ABER GBP0.13968 GB00BF8Q6K64	325396(XLON)	UK Diversified Financials	2.834 Market Price	2,502 <i>10.1%</i>	28,616	24,798	3.8%
GBP	5,000	ITV ORD GBP0.10 (XLON) GB0033986497		UK Media and Entertainment	1.344 Market Price	400 6.0%	8,971	6,720	1.0%

05 April 2019 to 05 April 2019

EQUITY	HOLDIN	IGS						653,046	99.8%
Ordinary Sh	ares							637,513	97.4%
Currency	Holding	Description	5 , , ,	Country (Risk)	Market Price	Annual Income	Book Cost in GBP	Market value in GBP	% of Portfolio Value
		Value Code	External Custodian	Sector	Price Type	Yield			
GBP	20,000	BT GROUP ORD GBP0.05 (XLO GB0030913577	N)	UK Telecommunication Services	2.2385 Market Price	5,144 <i>11.5%</i>	63,576	44,770	6.8%
GBP	5,000	VODAFONE ORD USD0.209523 GB00BH4HKS39	8 (XLON)	UK Telecommunication Services	1.4134 Market Price	395 5.6%	8,055	7,067	1.1%
GBP	1,000	STANDARD LIFE UK SMALL OR GB0002959582	D (XLON)	UK	4.61 Market Price	16 <i>0.3%</i>	5,187	4,610	0.7%
GBP	20,000	SATIVA INVESTMENTS GBP0.0 GB00BFX17474	025 (XLON)	UK	0.07 Market Price	0 <i>0.0%</i>	1,411	1,400	0.2%
GBP	13,033	HARWORTH GROUP PLC GBP. GB00BYZJ7G42	10 (XLON)	UK Real Estate	1.30 Market Price	0 0.0%	4,861	16,943	2.6%
North Ameri	са						25,922	11,293	1.7%
USD	2,000	DYNAVAX TECH COM USD0.00 US2681582019	1 (XNCM)	North America Pharmaceuticals & Biotechnolog	7.35 Market Price	0 0.0%	25,922	11,293	1.7%
Rest of the W	Vorld						5,277	5,551	0.8%
GBP	425	POLAR CAP TECH ORD GBP0.2 GB0004220025	25 (XLON)	Rest of the World Diversified Financials	13.06 Market Price	0 <i>0.0%</i>	5,277	5,551	0.8%

05 April 2019 to 05 April 2019

EQUITY	HOLDIN	IGS						653,046	99.8%
Equity Func	ls and Rela	ted Invs						15,533	2.4%
Currency	Holding	Description Value Code	External Custodian	Country (Risk) <i>Sector</i>	Market Price Price Type	Annual Income <i>Yield</i>	Book Cost in GBP	Market value in GBP	% of Portfolio Value
UK							15,340	15,533	2.4%
GBP	1,688.847	MERIAN UK SMALL CO IE00BLP58G83	S FOCUS R INC	UK	2.7542 Market Price	0.0%	5,170	4,651	0.7%
GBP	2,496.754	CAPITA LINDSELL TRA GB00B18B9X76	AIN UK EQTY ACC	UK	4.3581 Market Price	0.0%	10,170	10,881	1.7%

05 April 2019 to 05 April 2019

CASH STATEMENT	Sort code 40-48-58
0593699-021000-001	SWIFT HAMBGB2L
	IBAN GB71HAMB40485859369900
INVESTMENT CALL ACCOUNT	Clearing Number 59369900

OPENING BALANCE		GBP		1,347.53				
Trade Date Value Date	Transaction Nature	Transaction Description	Amount	Balance	Qty	Price	Profit/Loss	Amount In Valuation Ccy
CLOSING BALANCE		GBP		1,347.53				

This report is provided by SG Kleinwort Hambros Bank Limited ("Kleinwort Hambros")

For discretionary portfolio management and investment advisory clients: the asset allocation and risk profile of your portfolio continues to reflect your investment objectives and risk appetite and any other investment requirements we have previously agreed, as at the date of this report. If you wish to review your investment strategy, or there have been any changes to your financial circumstances, please contact your relationship manager.

Basis of Valuation

Prices are quoted as at the close of business on the valuation date.

If the valuation date falls on a non-business day, the prices quoted will be those as at the close of business on the last business day before the valuation date. Holdings are reported on a trade date basis.

UK quoted securities are valued at the mid-market price quoted on the London Stock Exchange.

Overseas quoted securities are valued at the mid-market price or at the last traded price on the relevant stock exchange as obtained from Societe Generale Securities Services (SGSS).

Unit trusts are valued at the middle of the prices prevailing on the valuation date.

Where an instrument's market value is not received for more than one business day, the report shows a fair value derived from other sources or an estimated value on a best effort basis.

Although prices herein are ones that Kleinwort Hambros reasonably believes to be reliable, Kleinwort Hambros does not represent that such information is accurate or complete and it should not be relied on as such. The prices do not constitute an offer to buy or sell or a solicitation of any offer to buy or sell any of the above securities.

Kleinwort Hambros and/or any of its affiliates may, from time to time, have positions in and may, as principal or agent, buy or sell securities included in your portfolio. Kleinwort Hambros is the counterparty for foreign exchange transactions unless reported otherwise.

Gross Yield and Gross Income Figures: All yield and income figures for securities based instruments are estimates and based upon the gross coupon rates provided by SGSS.

Dividends, interest payments and other benefits received are included up to and including the date of the valuation, whether or not that date falls on a business day. These payments and benefits have been disclosed on the statements of accounts included or will be / have been disclosed on a separate statement of accounts (cash statements).

The book costs shown represent the amount in cash invested or the value at acquisition. Where the book costs are omitted we do not have full details of the original costs and acquisition dates. Where we did not acquire the holding for you, we have relied on data you or your representatives have provided to us and we are not responsible for its accuracy.

Any services and investments may have tax consequences and it is important to bear in mind that the Kleinwort Hambros Group does not provide tax advice. The level of taxation depends on individual circumstances and such levels and basis of taxation can change. You should seek professional tax advice in order to understand any applicable tax consequences.

Kleinwort Hambros shall not be liable for any losses and expenses arising directly out of the use or reliance on the information set out herein, including any reliance on book costs shown. The information contained herein is for your private use only and may not be reproduced, distributed or published without the prior written consent of Kleinwort Hambros.

Structured Products

The value of the index, indices, 'basket' of selected assets or other factor or combination of factors may fall as well as rise and you may not get back the amount initially invested through investment in this structure.

You should be aware that any maximum benefit described may only be available after a set period and the rate of income or growth may depend on specific conditions being met. The initial capital invested may be placed into high-risk investments and it may be geared, therefore a small percentage fall in any related index may result in a larger reduction in the amount paid out. There is a risk that you may not receive back all of your investment in the event of a default by the issuer. Please note that there is a restricted market for these types of investments. It may therefore not be readily realisable, and it may be difficult to sell, assign to a third party or obtain reliable information about its value, prior to maturity. If this product can be sold before the end of the investment term, then the price obtained may be lower than the purchase price paid.

Performance and fees

Past performance should not be seen as an indication of future performance. Investments may be subject to market fluctuations and the price and value of investments and the income derived from them can go down as well as up. Your capital may be at risk and you may not get back the amount



SOCIETE GENERALE GROUP

you invest. Changes in inflation, interest rates and the rates of exchange may have an adverse effect on the value, price and income of investments.

Performance information quoted in this valuation has been calculated on a total return basis over the relevant period net of costs and charges. Further information regarding the breakdown of fees and charges shown is available on request.

The Composite benchmarks are comprised of industry benchmarks regulated according to EU regulations that are combined by Kleinwort Hambros as appropriate for the named strategy. Further details of the composition of the benchmark are available on request.

FTSE: FTSE International Limited ("FTSE") is a trade mark of the London Stock Exchange Group companies and is used by FTSE International Limited under licence. All rights in the FTSE indices and/or FTSE ratings vest in FTSE and/or its licensors. Neither FTSE nor its licensors accept any liability for any errors or omissions in the FTSE indices and/or FTSE ratings or underlying data. No further distribution of FTSE Data is permitted without FTSE's express written consent.

The holdings listed within this valuation are held in our custody except where indicated. For external holdings, we advise clients to check the holdings against statements received from their custodian to confirm their accuracy and inform us of any discrepancies. All holdings in our custody are held by Kleinwort Hambros in accordance with and subject to applicable safe custody rules and include financial instruments within the meaning of relevant EU legislation and any other custody assets as defined by local rules.

For UK-based portfolios: Investors may be entitled to compensation under the Financial Services Compensation Scheme if Kleinwort Hambros cannot meet its obligations, depending on the circumstances of the claim. Further details are available on request. Please note that all money we hold on your behalf is held as banker and not as trustee under the Financial Conduct Authority (FCA)'s Client Money Rules. As a result, we will not hold your money in accordance with such rules and if we become insolvent or otherwise fail, the client money distribution rules will not apply to any money we hold on your behalf and you will not be entitled to share in any distribution under these rules in respect of such money.

For Jersey, Guernsey or Gibraltar portfolios: You may be entitled to compensation under local investor or depositor compensation schemes if Kleinwort Hambros cannot meet its obligations. This depends on the type of business and the circumstances of the claim. Further details of these schemes are available on request.

The deposits referred to in the account statement(s) will be eligible for the compensation scheme provided by the Financial Services Compensation Scheme (FSCS) in the event that SG Kleinwort Hambros Bank Ltd should default. An Information Sheet and an exclusions list informing you about the protection of your eligible deposits will be provided to you by the bank on an annual basis. For further information about the compensation provided by the FSCS, please refer to the FSCS website at <u>www.FSCS.org.uk</u>.

** New process for fund holdings of Advisory clients and Execution Only clients **

Where we have been notified of a more cost effective fund share class we may, following recent regulatory guidance, convert your holdings into the less expensive version without needing your instructions to do so. We will only switch where you are eligible for the cheaper share class and if this can be achieved as a non-taxable event for you. We believe this will benefit our clients, however if you have any questions or wish to opt out of this simplified process, please contact your Private Banker

SG Kleinwort Hambros Bank Limited 5th Floor 8 St James's Square London SW1Y 4JU United Kingdom

TEL +44(0)207 597 3000 FAX +44(0)207 597 3456

www.kleinworthambros.com

Authorised by the Prudential Regulation Authority and regulated by the Financial Conduct Authority and the Prudential Regulation Authority. Registered in England No. 964058